# CITY**MULTI**®

### MODEL: 24 TON PQRY-P288TSLMU-A1 (CONSISTS OF TWO PQRY-P144TLMU-A1 AND ONE CMY-Q200CBK TWINNING KIT)



#### Job Name:

System Reference:

Date:

### MODULAR WATER-SOURCE VRF HEAT PUMP SYSTEM



#### **FEATURES**

- · Single modules up to 20 tons with the ability to combine single modules for systems up to 30 tons
- 208/230V, 3-Phase, 60Hz and 460V, 3-Phase, 60Hz options
- · Designed for closed water loops
- · Dual heat recovery from water loop and refrigerant circuit
- · 0-10V output signal to modulate water flow for compliance with energy codes
- Features Variable Evaporating Temperature (VET) technology, which enables the outdoor unit to raise the target evaporation temperature based on the difference between set point and return air temperature, saving energy.
- Water flow can be stopped while the unit is in a thermo-off state, saving on pump energy consumption. For twinned systems, both modules must be thermo-off to stop water flow.
- · Enhanced water-side heat exchanger design for improved efficiency and reduced risk of clogging
- Self-cooling cabinet design
- Inlet water temperature range: 23-113° F
- Max. Total Refrigerant Piping Length: up to 2,460 feet based on model
- · Connects to CITY MULTI® indoor units; controlled via CITY MULTI® Controls Network (CMCN)
- External finish: Acrylic-painted steel
- · Stack multiple units on a field-supplied rack to take advantage of vertical space when available
- · Extended 10-year parts and compressor warranty available

#### ACCESSORIES

- Twinning Kit (required) (CMY-Q200CBK)
- Joint Kit (for details see Pipe Accessories Submittal)
- BC Controller (for details see BC Controller Submittal)

# SPECIFICATIONS: PQRY-P288TSLMU-A1

Specifications	System PQRY-P288TSLMU-A1			
Unit Type				
Nominal Cooling Capacity (208/230V)		Btu/h	288,000	
Nominal Heating Capacity (208/230V)		Btu/h	323,000	
Total Net weight of Modules		Lbs. (kg)	962 (436)	
Electrical Power Requirements	Voltage, Phase,	Hertz	208 / 230V, 3-phase, 60Hz	
Piping Diameter (Brazed)				
	Liquid pipe	In. (mm)	1-1/8 (28.58)	
From Twinning Kit to First Joint or Header (In. / mm)	Gas pipe	In. (mm)	1-3/8 (34.93)	
Max. Total Refrigerant Line Length			2,460	
Max. Refrigerant Line Length (Between ODU & IDU)	Ft.	541		
Max. Control Wiring Length			1,640	
	Total capacity		50~150% of heat source unit capacity	
Indoor Unit	Model/Quantity		P06~P96/2~50 (Connectable branch pipe number is max. 48.)	
Sound pressure level (measured in anechoic room)			57	
Compressor Operating Range			9% - 100%	
	EER		11.4 / 13.7	
	IEER		18.5 / 20.6	
AHRI Ratings (Ducted/Non-Ducted)	COP		4.90 / 5.25	
	SCHE		20.1 / 19.0	

### Refer to Module Data<sup>\*1</sup>

Specifications			Module 1 <sup>*1</sup>	Module 2 <sup>*1</sup>	
Unit Type			PQRY-P144TLMU-A1	PQRY-P144TLMU-A1	
Nominal Cooling Capacity (208/230V)		Btu/h	144,000	144,000	
Nominal Heating Capacity	(208/230V)	Btu/h	160,000	160,000	
Operating Temperature	Cooling (Indoor)	W.B.	59~75°F (15~24°C)	59~75°F (15~24°C)	
Range	Heating (Indoor)	D.B.	59~81° F (15~27°C)	59~81° F (15~27°C)	
Operating Water Temperature Range	Circulating water	°F	50~113°F (10~45°C)	50~113°F (10~45°C)	
	Circulating water	°F	50~113°F (10~45°C)	50~113°F (10~45°C)	
External dimension H x W x D		ln.	57-1/8 x 34-11/16 x 21-11/16	57-1/8 x 34-11/16 x 21-11/16	
		mm 1,450 x 880 x 550		1,450 x 880 x 550	
Net weight		lbs. (kg)	481 (218)	481 (218)	
External finish			Galvanized steel sheets	Galvanized steel sheets	
Electrical Power Voltage, Phase, Hertz Requirements		ertz	208 / 230V, 3-phase, 60Hz	208 / 230V, 3-phase, 60Hz	
Minimum Circuit Ampacity		A	35 / 32	35 / 32	

Specifications are subject to change without notice.

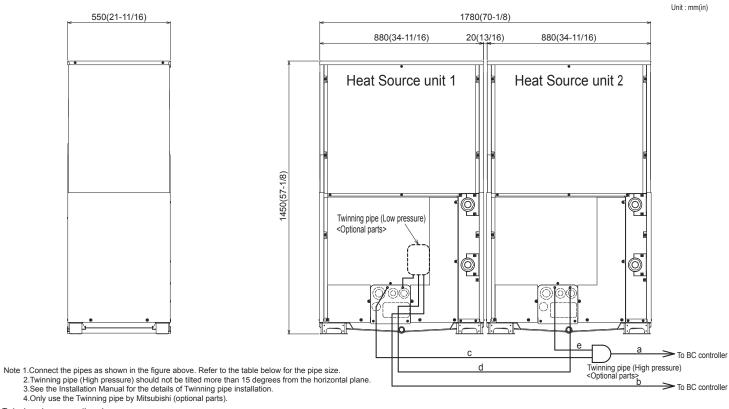
# SPECIFICATIONS: PQRY-P288TSLMU-A1

Spec	cifications		Module 1 <sup>*1</sup>	Module 2 <sup>*1</sup>	
Ur	nit Type		PQRY-P144TLMU-A1	PQRY-P144TLMU-A1	
Maximum Overcurrent Prote	ction	A	60 / 50	60 / 50	
Circulating Water (quality r	nust meet regulat	tions)			
Flaw Data		G/min (gpm)	31.7	31.7	
Flow Rate		L/s	2	2	
Pressure Drop		Ft.	14.7	14.7	
		psi	6.38	6.38	
		G/min (gpm)	19.8 ~ 50.9	19.8 ~ 50.9	
Operation Volume Range		L/m	75 ~ 193	75 ~ 193	
		MPa	2	2	
Maximum Water Pressure		psi	290	290	
Water-source Connection for	Inlet and Outlet	In.	1-1/2 NPT	1-1/2 NPT	
Piping Diameter (Brazed)				I	
From Modules to Twinning	Liquid (High Pressure)	In. (mm)	7/8 (22.2)	7/8 (22.2)	
Kit [In.(mm)]	Gas (Low Pressure)	In. (mm)	1-1/8 (28.58)	1-1/8 (28.58)	
Sound pressure level (measu room)	ured in anechoic	dB(A)	54	54	
Compressor Type x Quantity	,		Inverter scroll hermetic compressor x 1	Inverter scroll hermetic compressor x	
Motor output		kW	9.5	9.5	
Lubricant		MEL32	MEL32		
Refrigerant			R410A x 11 lbs. + 1 oz. (5.0 kg)	R410A x 13 lbs. + 4 oz. (6.0 kg)	
	High pressure protection		High pressure sensor, High pressure switch at 4.15 MPa (601 psi)	High pressure sensor, High pressure switch at 4.15 MPa (601 psi)	
Protection Devices	Inverter circuit Compressor		Over-heat protection, Over-current protection	Over-heat protection, Over-current protection Over-heat protection	
			Over-heat protection		

\*1 Each individual module requires a separate electrical connection. Reference electrical data for each individual module.

Notes:

### DIMENSIONS




Twinning pipe connection size

Package unit n	ame		PQRY-P288TSLMU-A1	PQRY-P312TSLMU-A1	PQRY-P336TSLMU-A1
Component unit name	Heat Source uni	it 1	PQRY-P144TLMU-A1	PQRY-P168TLMU-A1	PQRY-P168TLMU-A1
	Heat Source uni	it 2	PQRY-P144TLMU-A1	PQRY-P144TLMU-A1	PQRY-P168TLMU-A1
Twinning pipe Kit(optional pa				CMY-Q200CBK	
BC controller~Twinning pipe	High pressure	а	a ø28.58(1-1/8)		
BC controller - rwinning pipe	Low pressure	b	ø34.93	(1-3/8)	ø41.28(1-5/8)

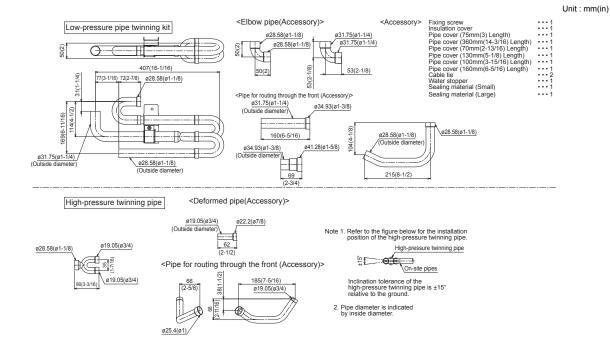
		High pressure	Low pressure
	Unit model	c or e	d
Twinning pipe~Heat source unit	P144	ø22.2(7/8)	ø28.58(1-1/8)
rwinning pipe rieat source unit	P168		

# DIMENSIONS: PQRY-P144TLMU-A1



Unit : mm(in)

# DIMENSIONS: CMY-Q200CBK (TWINNING KIT)





### COOLING & HEATING

1340 Satellite Boulevard, Suwanee, GA 30024 Toll Free: 800-433-4822 www.mehvac.com





FORM# PQRY-P288TSLMU-A1 - 201710

Specifications are subject to change without notice.

Copyright © 2017 Mitsubishi Electric US, Inc.